

24 April 2006

BusTimes

Bus Numbers

594 595



Easy access on most buses

Serving

Hindley Green Abbey Lane Westleigh Leigh

Changes since the last edition

Bus 595 Times of Monday Friday early morning journeys changed.



7am - 8pm Mon to Fri • 8am - 8pm Sat, Sun & Public Hols

Visit our online timetable library at www.gmpte.com/info

Buses run by

Jim Stones Coaches



CLICK

Further Information

Mail-out service and alternative formats

To ask for leaflets to be sent to you, or to request large print, Braille or recorded information contact:

www.gmpte.com or 0871 200 22 33

Easy access on buses



Journeys displaying this symbol in the timetable are run with **low floor** buses which have no steps at the entrance, making getting on and off easier. Where shown, **low floor** buses have a ramp for access and a dedicated space for wheelchairs and pushchairs inside the bus.

The bus operator will always try to provide easy access services where these services are scheduled to run. In case of difficulty, please contact the bus operator.

Service changes

A summary of service changes is available in the following places:

- Web site
- Teletext page
- Bus Station poster
- Leaflet from outlets



Using this timetable

Timetables show the direction of travel, bus numbers and the days of the week.

Main stops on the route are listed on the left. Each journey reads down the page.


Where no time is shown against a particular stop, the bus does not stop there on that journey.

Check any symbols which are shown and the meanings at the bottom of the page.

A route plan is also included in this leaflet.

Using the 24 hour clock

Times are shown in four figures. The first two are the hour and the last two are the minutes.



Examples:

0921 is 21 minutes past 9am 2148 is 48 minutes past 9pm

Tickets and information

Bus companies offer a range of tickets for use on their own buses. For travel on any service in the County, use System One tickets, including DaySaver.

GMPTE **Travelshops** provide tickets, information and journey planning advice on buses, trains and trams for work and pleasure.

M Travelshop

Opening times of GMPTE Travelshops in the area covered by this leaflet

Leigh Bus Station

Monday 9.30am to 1.15pm and 2pm to 5pm Tue to Thur 8.30am to 1.15pm and 2pm to 4pm

Friday 7.30am to 11.15am and 12pm to 3pm Saturday 8.30am to 1.15pm and 2pm to 4pm Sunday* Closed

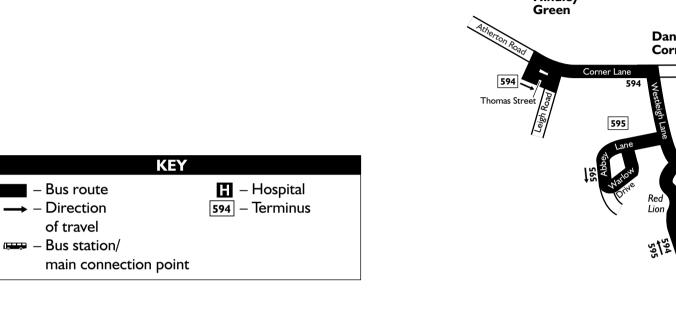
*Including public holidays



Connection point

Bus: Leigh bus station

594 595



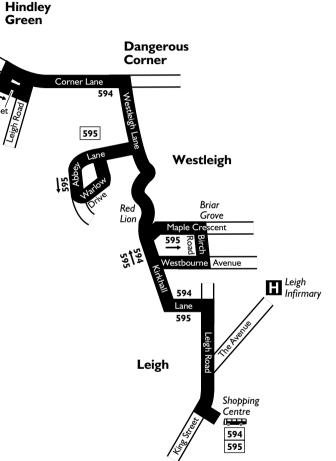
Buses run by

Jim Stones Coaches

The Jays Lightoaks Lane Glazebury Cheshire WA3 5LH Telephone 01925 766465



Printed on paper made using pulp from fully sustainable, responsibly managed forestation, which is bleached without using elemental chlorine. It has been awarded the Nordic Swan certificate, complying with stringent controls of production processes, effluent discharge and environmental impact.



GMPTE uses reasonable endeavours to check the accuracy of information published and to publish changes to information in a timely manner. In no event will GMPTE be liable for any loss that may arise from this information being inaccurate. © 100022610 GMPTE 2009

Hindley Green — Westleigh — Leigh

Mondays to Saturdays	NS	Ŀ.	r M	Ę.		Ê	Ŀ. ssн	r M	F M	Ę.	Ę.	Ę.	Ę.	
Hindley Green, Leigh Road	0716	0841	0911	0941	and every	1441	1511	1541	1611	1641	1711	1741	1811	
Dangerous Corner	0718	0843	0913	0943	30 minutes	1443	1513	1543	1613	1643	1713	1743	1813	
Leigh, Bus Station 🛲	0728	0853	0923	0953	until	1453	1523	1553	1623	1653	1723	1753	1823	
		Ę.	r 1	Ê.		Ę.	Ê.	M	£.	ج 10	Ê.	F	Ê.	Ę.
	NS	SSH					SSH	\oplus						
Leigh, Bus Station 🛲	0704	0829	0859	0929	and every	1429	1459	1459	1529	1559	1629	1659	1729	1759
Dangerous Corner	0714	0839	0909	0939	30 minutes	1439	1509	1512	1539	1609	1639	1709	1739	1809
Hindley Green, Leigh Road	0716	0841	0911	0941	until	1441	1511	1514	1541	1611	1641	1711	1741	1811
								T						

Bus 594 does not run on Sundays or Public Holidays.

For evening and Sunday journeys between Westleigh and Leigh please see bus 583.

III - Journey provided with the financial support of Greater Manchester Integrated Transport Authority.

NS – Not Saturdays.

SSH - Saturdays and school holidays only.

 \oplus – Schooldays only. Departs form Westleigh High School at 1510.

▼ - Continues to Leigh Bus Station, arriving at 1528, running via Tamar.

Connection points: - Bus

 ξ – **Easy access bus.** See inside front cover of this Bus Times leaflet for details.

Abbey Lane — Leigh

Mondays to Saturdays								
i ionalys to batal days	Ę.	Ė.	Ł			Ę.	£.	
	NS	NS					NS	
Abbey Lane, Warlow Drive	0752	0827	0857	and	every	1657	1727	
Maple Crescent	0757	0832	0902	30 m	inutes	1702	•	
Leigh, Bus Station 🛲	0806	0841	0911	ur	ntil	1711	1737	
	Ł	F	Ę.	Ę.			Ę.	Ł
	NS	NS						NS
Leigh, Bus Station 🛲	0740	0818	0844	0914	and	every	1644	1714
Maple Crescent	•	•	•	0922	30 m	inutes	1652	1722
Abbey Lane, Warlow Drive		0827	0857	0927		ntil	1657	1727

Bus 595 does not run on Sundays or Public Holidays.

For evening and Sunday journeys from Westleigh to Leigh please see bus 583.

NS – Not Saturdays.

• – Does not serve Maple Crescent, Birch Road or Westbourne Avenue.

Connection points: - Bus

 \pounds – **Easy access bus.** See inside front cover of this Bus Times leaflet for details.